





ABOUT

DOWNLOAD & INSTALL

DOWNLOAD LICENSE FILE

HOVER TIPS

INTERNAL LISTENING MODE

ITERATION LOGIC

FIELDS MENU

ORGANIZATION PLAYLIST

MATCH NOT FOUND

DISCREPANCIES

ITUNES MUSIC

SERATO PLAYLIST

REKORDBOX CRATES







#### **ABOUT**

#### **Playlist Plunderer 2.0**

Organize your iTunes library with Playlist Plunderer 2.0, a macOS application that automatically identifies and updates metadata for each track's title, artist, album, year, and genre. Perfect for anyone dealing with incomplete or mismatched metadata from downloads or CD rips, it updates your library at home for you—no need for manual editing or costly monthly subscriptions!



#### **Key Points**

- \* Two Scanning Modes
- \* Free Mode: Scans each track for 14 seconds per attempt.

  \* Licensed Mode: Unlocks a 5-second scan,
  ideal for when you want quicker results.
- \* Iteration Logic for Accuracy
  You can set 1, 2, or 3 "listening attempts" for each song.
  More attempts increase the chance of consistent tags, helping avoid mismatches.
  - \* Metadata Field Selector Click "Fields" to pick which tags update: Track, Artist, Album, Genre, Year.
    - \* One-Time Purchase

      No recurring fees. Use the free mode indefinitely,
      or upgrade once for the faster 5-second mode.
- \* Intel & Apple Silicon Builds Runs on modern macOS systems, with separate installers to suit your hardware.
- \* Playlist Plunderer does not guarantee a 100% accurate match for every song,
  Matches depend on \*\*metadata\*\* database results.
  Requires internet connection to run recognition process
  Scans ANY track format, NOT just mp3's!
- \* Internal Listening Mode

  Toggle "Audio" to scan internal system sound (e.g., via BlackHole, Soundflower)

  to scan for results without audio playing back from the speakers
  - \*Hover Tips
    Hover over buttons for 4-second tooltips with usage hints.
  - \* Serato & Rekordbox Users
    Update/Export your updated iTunes library with clean, consistent metadata.







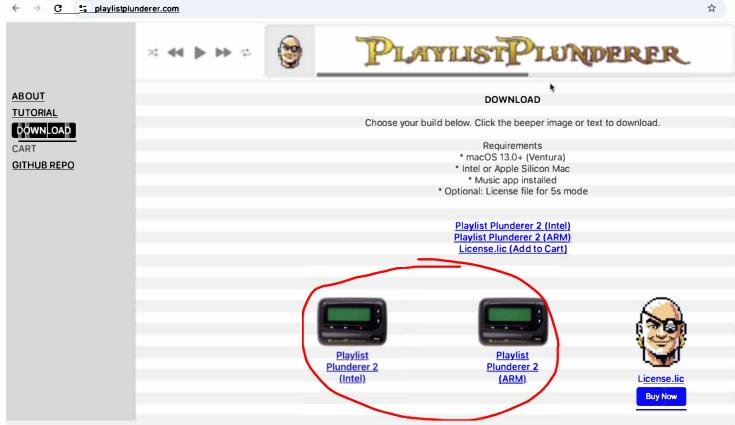
# Download & Install

Step 1 How To Download & Install.

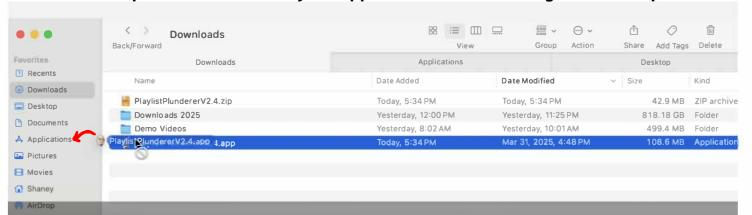
Go to www.PlaylistPlunderer.com

and from the Downloads section Install & Choose Your Mode.

Pick the Correct macOS Build, Download the Intel or Apple Silicon app file.



Step 2 Place it in your Applications folder and right click to open.



Place the App in your Applications Folder







#### Download License File & Unlock 5 Second

# Step 3 Go to Playlist Plunderer.com, from the Downloads section purchase a license file and Download it.

#### **DOWNLOAD**

Choose your build below. Click the beeper image or text to download.

#### Requirements

- \* macOS 13.0+ (Ventura)
- \* Intel or Apple Silicon Mac
  - \* Music app installed
- \* Optional: License file for 5s mode



Playlist Plunderer 2 (Intel) Playlist Plunderer 2 (ARM) License.lic (Add to Cart)



Playlist Plunderer 2 (Intel)



Playlist Plunderer 2



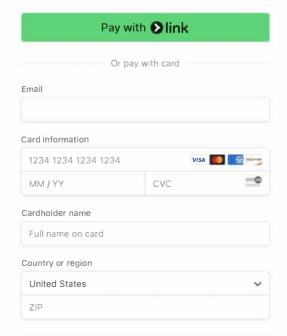


Playlist Plunderer 2 License

\$1.99

One-time license purchase for Playlist Plunderer 2 to unlock 5 second mode





Save my info for 1-click checkout with Link
Securally pay on Shape Vincent and everywhere L

# Purchase a License File

1 time purchase to unlock 5 second mode

@lini



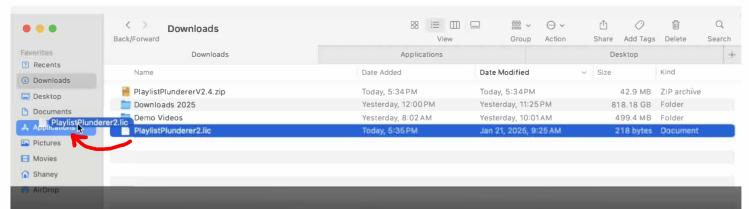




#### Download License File & Unlock 5 Second

#### Step 4.

To unlock 5-second scanning, place the license file next to the app.

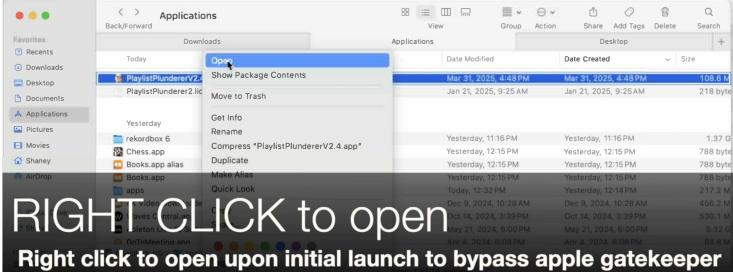


# Place License file NEXT TO THE APP

after download .lic file place it next to the app

#### Step 5.

For First-time use, Right-click the app to open after downloading the license file.



5 Second Mode is now Activated










#### **Hover TIPS**

Hover over buttons for 4-seconds to see tool tips with usage hints.



# Hover Tool Tips

hover over buttons to see tips



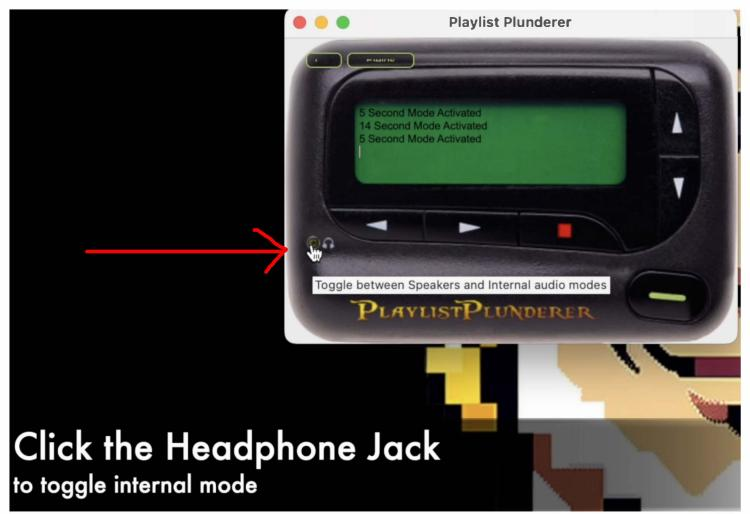








### INTERNAL LISTENING MODE Click the headphone jack to toggle internal mode.





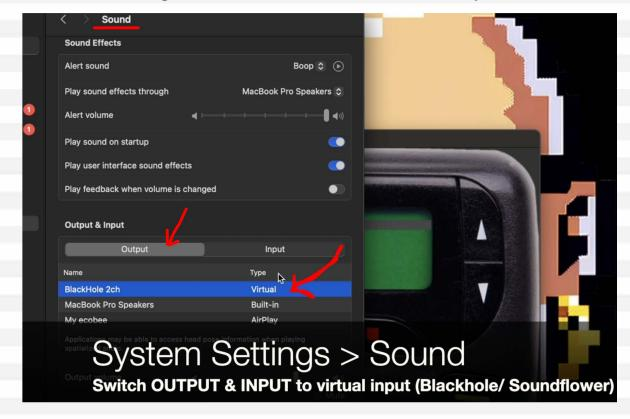


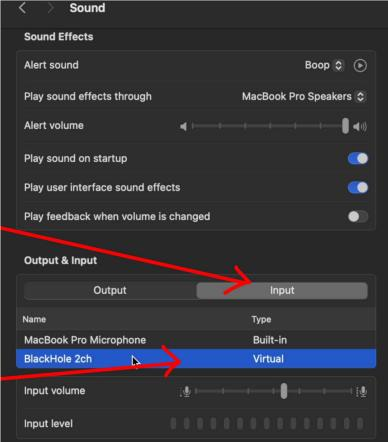




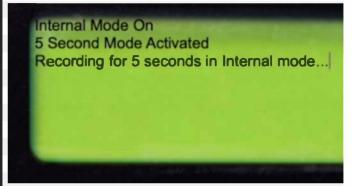
#### INTERNAL LISTENING MODE

Once activated, switch BOTH your systems speakers and microphone to internal listening (Blackhole, or Soundflower for example).





Now when you click start the app will run silently.



8

Playlist Plunderer 2



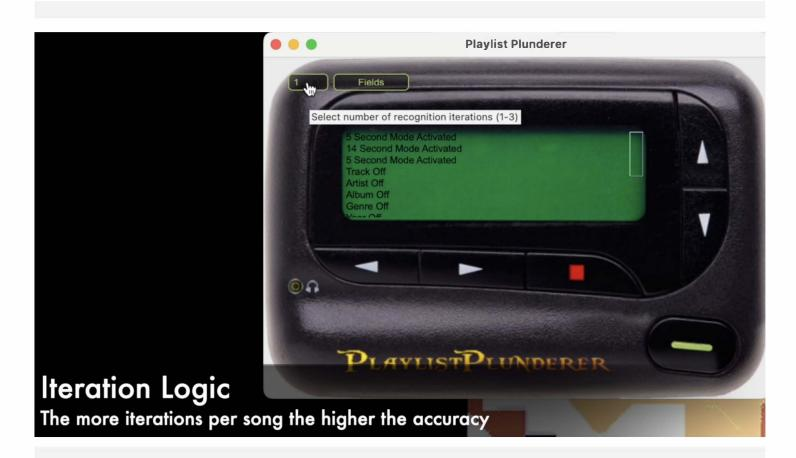






#### **ITERATION LOGIC**

Iteration Logic for Accuracy.
You can set 1, 2, or 3 "listening attempts" for each song.
More attempts increase the chance of consistent tags, helping avoid mismatches.



Set Iterations (1, 2, or 3)

- \* 1 Iteration: The app listens once. If Plunderer returns consistent info, that field (e.g., artist, album) updates in iTunes.
- \* 2 Iterations: The app listens at two different points in the song; consistent matches ge updated fields.
  - \* 3 Iterations: Three listening points. If a field's info matches in at least two attempts, i updates.









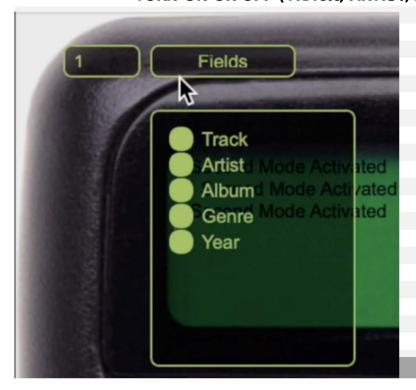
#### **FIELDS MENU**

The Field menu features a drop down list giving you the option to select if you want the app to update metadata in a particular field or not.

You can individually select between turning updates for the Track Title, Artist Name, Album, Genre or the Year On or Off.



TURN ON OR OFF (TRACK, ARTIST, ALBUM, GENRE, OR YEAR)







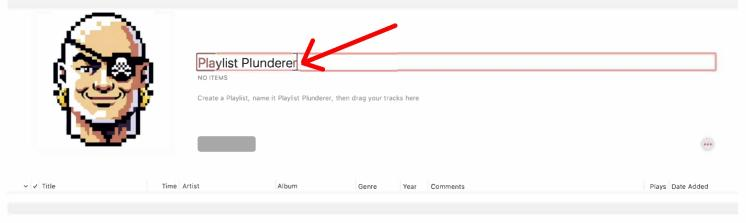






#### **ORGANIZING A PLAYLIST**

#### First Create a playlist in itunes Music and name it Playlist Plunderer

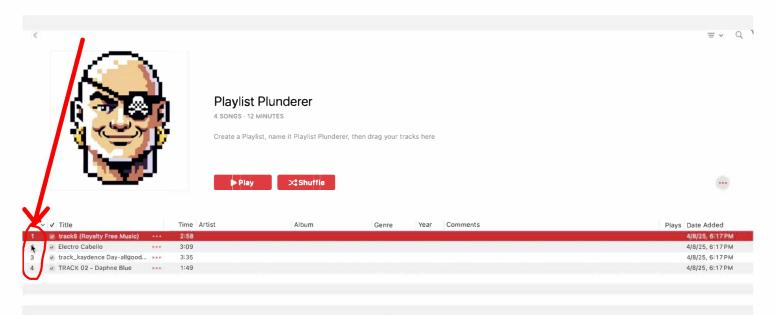


# Create a Playlist in Itunes Music

Name the playlist "Playlist Plunderer"

Sort the tracks by number for best results.

Do not use 'date modified' or ANY of the fields the app is set to update to arrange the



Sort the tracks by NUMBER







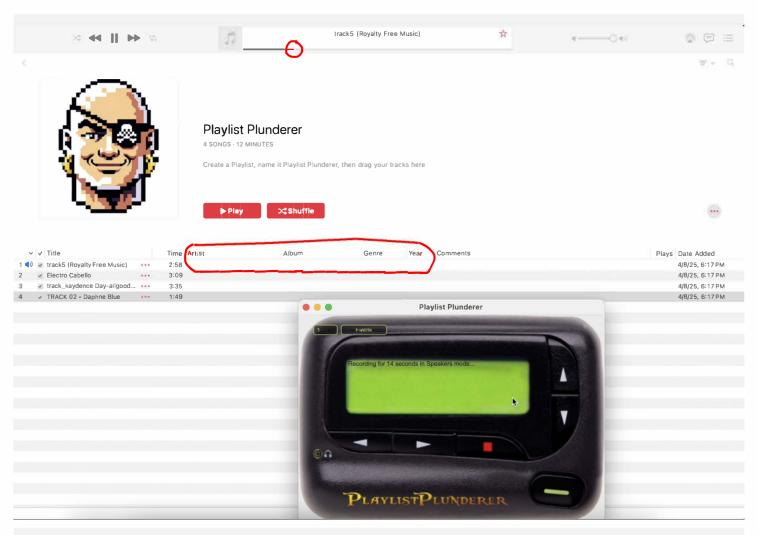


#### **ORGANIZING A PLAYLIST**

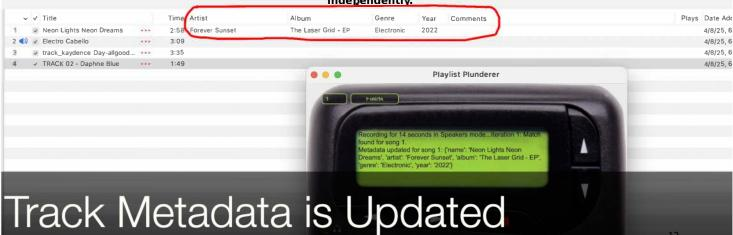
Launch the Playlist Plunderer app.

Choose between 14 second or 5 second mode, (14 second mode has better accuracy but takes longer).

Set your desired number of iterations for each track and click the green button to start.



Playback of the Playlist will begin at specific points to minimize mismatches from intros or alternate versions,
Plunderer will then search for matches, updating the data for Track Title, Artist Name, Album, Genre and the Year
independently.



Metadata for Track Title, Artist Name, Album, Genre & year are individually updated







#### **ORGANIZING A PLAYLIST**

Upon finding a match the app will display each match on screen and progresses until complete.

It will play a buzz alert and stop the playback when the playlist updates have been completed.



Create a Playlist, name it Playlist Plunderer, then drag your tracks here





itle		Time	Artist	Album	Genre	Year	Comments
eon Lights Neon Dreams	***	2:58	Forever Sunset	The Laser Grid - EP	Electronic	2022	
ectro Cabello	***	3:09	Kevin MacLeod	Maccary Bay	Latino	2015	
II Good (feat. JM the Poet)	***	3:35	Kaydence Day	The Recliner	R&B/Soul	2020	
aphne Blue	0.00	1:49	Giants' Nest	Dream State	Electronic	2021	







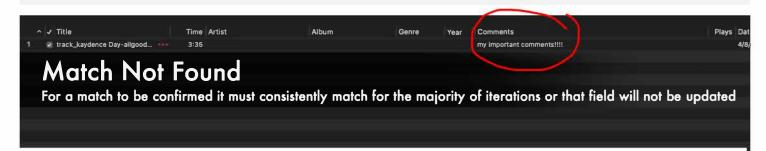




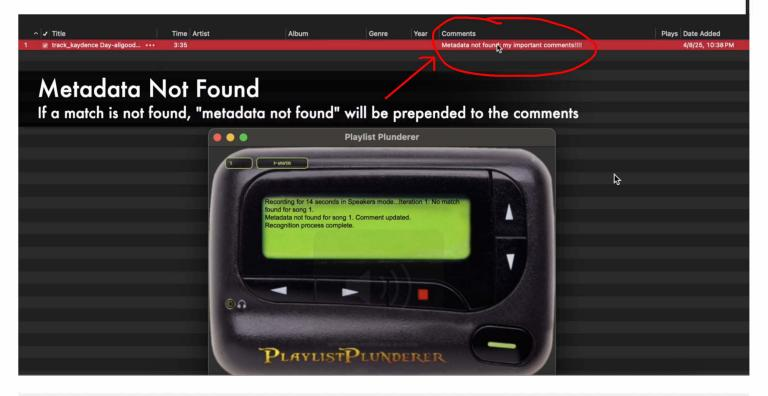
#### MATCH NOT FOUND

For a match to be confirmed the app must consistently identify the song in the majority of iterations.

Fields that don't match consistently won't be updated.



If a match is not found after multiple iterations, the Playlist Plunderer app will PRE pend a "Metadata not found" comment in the comment section, keeping whatever comments you already have intact.



Each field; Track Title, Artist Name, Album, Genre and Year, must EACH match consistently for the majority of times (or iterations) the app was set to.

(two out of two, or both times, or if set to three iterations, it must match two out of three times).

If any field does not populate consistently for the majority of iterations, that particular field will not be updated.

If Plunderer returns, "no match found" the majority of times, then the comments will be prepended with "Metadata not found" preserving any comments you already have currently written.

Recording for 14 seconds in Speakers mode...Iteration 1: No match found for song 1.

Metadata not found for song 1. Comment updated.

Recognition process complete.





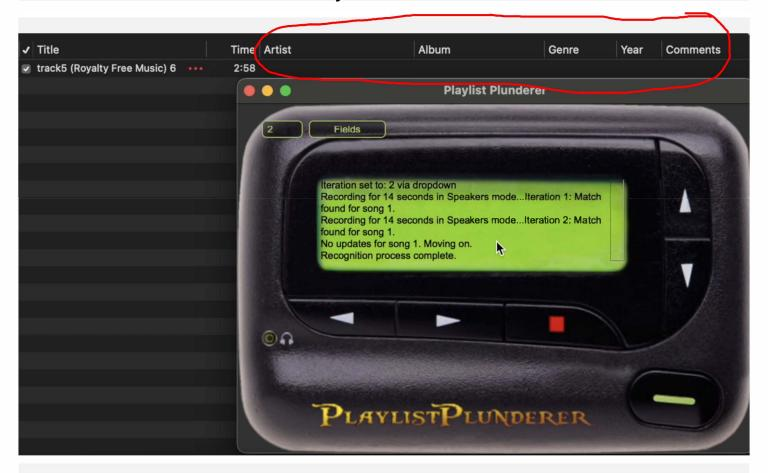




#### **DISCREPANCIES**

Discrepancies are handled by a majority rule determined by the number of iterations the app is set to.

Each fields Metadata is updated in iTunes individually by the results populated by Playlist Plunderer.



Each field; Track Title, Artist Name, Album, Genre and Year, are subject to update independently, depending on how many times consistently they provide a result for that field.

If a discrepancy occurs or the field does not populate in an iteration, then that particular field will not be updated. Use this app and get your messy playlists under control!







#### **ITUNES PLAYLIST**

#### **BEFORE**

-	·   v	Title		Time	Artist	Album	Genre	Year	Comments
1	V	Always On Time	•••	4:05	Kyla				
2	4	Shaggy - Angel ft. Rayvon [HQ AUDIO]	***	4:00					
3	4	SWV - Anything (feat. Wu-Tang Clan) [Old Skool Radio Versi	***	4:56	CRAIC				
4	1	Area Codes	***	3:44					
5	1	Chris Brown, Tyga - Ayo (Audio)	***	3:48	Super bob				
6	1	50 Cent - Baby By Me (Lyrics) ft. Ne-Yo	200	3:37					
7	1	Michael Jackson - Billie Jean (Lyrics)	***	4:53					
8	1	Dizzee Rascal - Body Loose (Lyric Video)	***	2:33					
9	4	Red Hot Chili Peppers - Californication (Highest Quality)	575	5:22					
10	1	Drake - Controlla	***	4:06					
11	4	KAYTRANADA - Dance Dance Dance (Official Audio)	***	1:44					
12	1	Central Cee - day in a life		3:07	Chromatics				
13	1	Fleetwood Mac - Dreams [with lyrics]	***	4:14	Whyt				
14	1	Bad Bunny - DtMF (Letra)	***	4:00					
15	1	Sabrina Carpenter - Espresso (Official Audio)	***	2:56					
16	1	Lenny Kravitz - Fly Away (Lyrics HD)	***	3:51					
17	4	FloyyMenor, Cris MJ - Gata Only	***	3:36					
18	1	Black Eyed Peas, Shakira - GIRL LIKE ME (Audio)	***	3:44					
19	4	Sean Paul - Give It Up To Me (Lyrics) ft. Keyshia Cole	***	4:05					
20	1	Bryan Adams - Heaven (Classic Version)	***	4:31					
21	1	NSG - Kate Winslet (Lyrics) feat. Unknown T		3:40	Kate Winslet				
22	1	Prince - Kiss (Lyrics)	***	3:46					
i es		W-1 W 0: 4-W1 4-11-14-19-1		2012	# F				

#### **AFTER**

^	V	/ Title		Time	Artist	Album	Genre	Year	Comments
1	J	Always On Time (feat. Ashanti)	***	4:05	Ja Rule	Pain Is Love	Hip-Hop/Rap	2001	
2	J	Angel (feat. Rayvon)		4:00	Shaggy	Hot Shot	Pop	2000	
3	J	Anything	***	4:56	SWV	It's About Time	R&B/Soul	1992	
4	J	Area Codes (feat. Nate Dogg)	***	3:44	Ludacris	Word of Mouf	Hip-Hop/Rap	2001	
5	J	Ayo	•••	3:48	Chris Brown & Tyga	Fan of a Fan the Album	Hip-Hop/Rap	2015	
6	4	Baby By Me	***	3:37	50 Cent & Ne-Yo	Baby By Me - Single	Hip-Hop/Rap	2009	
7	4	/ Billie Jean	***	4:53	Michael Jackson	Thriller	Pop	1982	
8	1	Body Loose	131	2:33	Dizzee Rascal	E3 AF	Hip-Hop/Rap	2020	
9	J	Californication	***	5:22	Red Hot Chili Peppers	Californication (Remast	Alternative	1999	
0	4	Controlla	***	4:06	Drake	Views	Hip-Hop/Rap	2016	
11	4	Dance Dance Dance	***	1:44	KAYTRANADA	TIMELESS	Electronic	2024	
2	4	Day in the Life		3:07	Central Cee	Wild West	Hip-Hop/Rap	2020	
3	4	Dreams (feat. Lanie Gardner)	++>	4:14	David Guetta & MORTEN	Dreams (feat. Lanie Gar	Dance	2020	
4	4	DtMF	***	4:00	Bad Bunny	DeBÍ TIRAR MáS FOToS	Latino	2025	
5	J	Espresso	***	2:56	Sabrina Carpenter	Short n' Sweet	Pop	2024	
6	4	Fly Away	***	3:51	Lenny Kravitz	5	Rock	1998	
7	J	Gata Only		3:36	FloyyMenor & Cris MJ	EL COMIENZO	Latino	2024	
8	4	GIRL LIKE ME	***	3:44	Black Eyed Peas & Shakira	TRANSLATION	Pop	2020	
9	4	(When You Gonna) Give It Up to Me [Radio Version] [feat. Ke	• • •	4:05	Keyshia Cole & Sean Paul	(When You Gonna) Give	Reggae	2005	
0	4	Heaven (Classic Version)	***	4:31	Bryan Adams	Classic	Rock	2022	
21	4	Kate Winslet (feat. Unknown T)	***	3:40	NSG	Kate Winslet (feat. Unk	Hip-Hop/Rap	2020	
2	1	Kiss	***	3:46	Prince & The Revolution	Parade (Music from the	Soundtrack	1986	



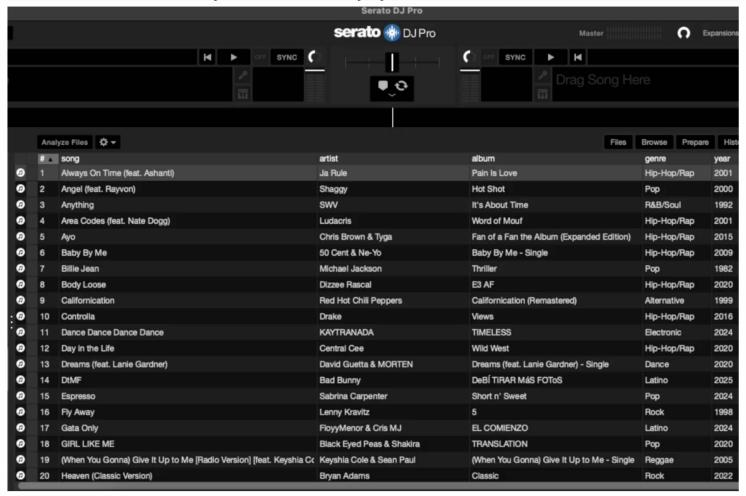






#### **SERATO**

Updating your serato metadata with Playlist Plunderer is also simple when you have your iTunes library synced with Serato.



After running Playlist Plunderer in iTunes, simply close and exit iTunes and Serato.

Re open Serato.

and when it loads the iTunes library information.

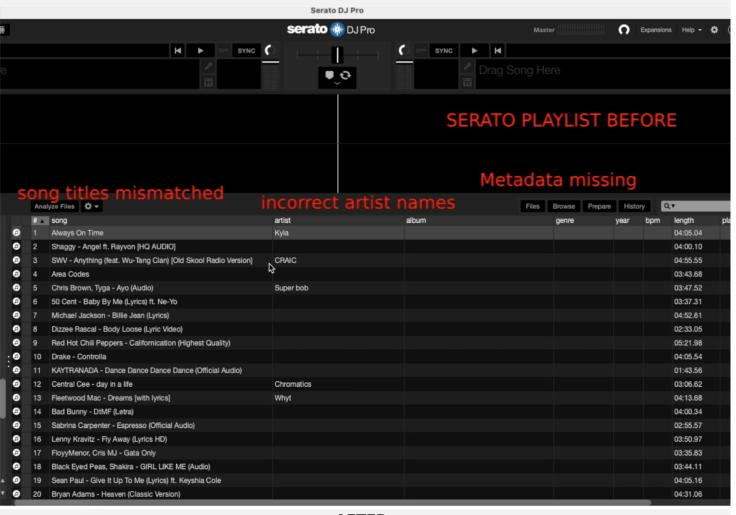
it will refresh the information automatically.

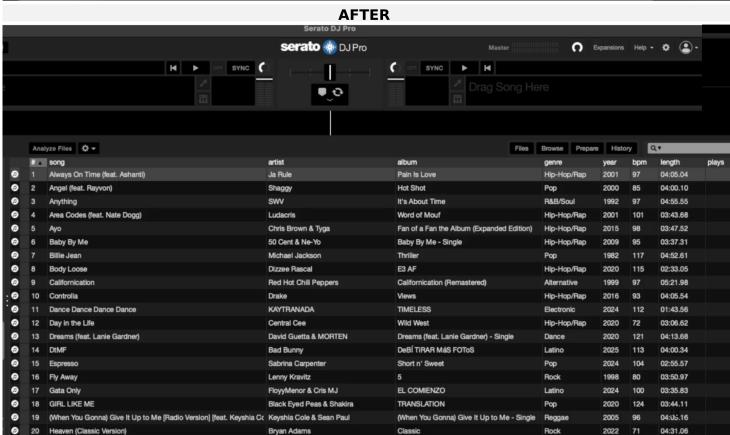
Now you have useful metadata information like Track Title, Artist Name, Album, Genre and the Year!









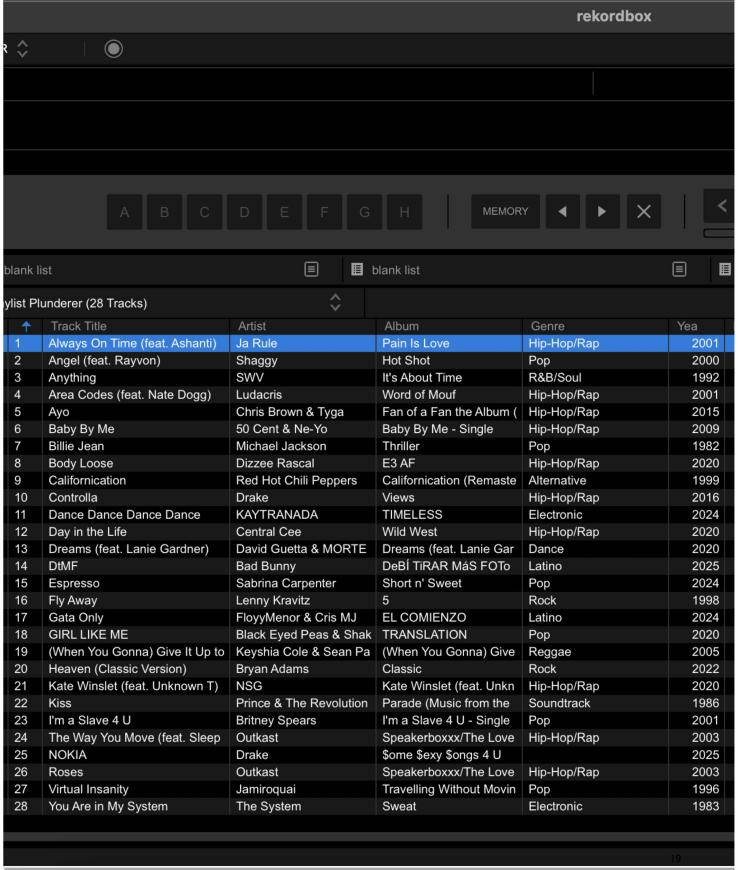








## REKORDBOX PLAYLIST EXPORTED TO REKORDBOX CRATES





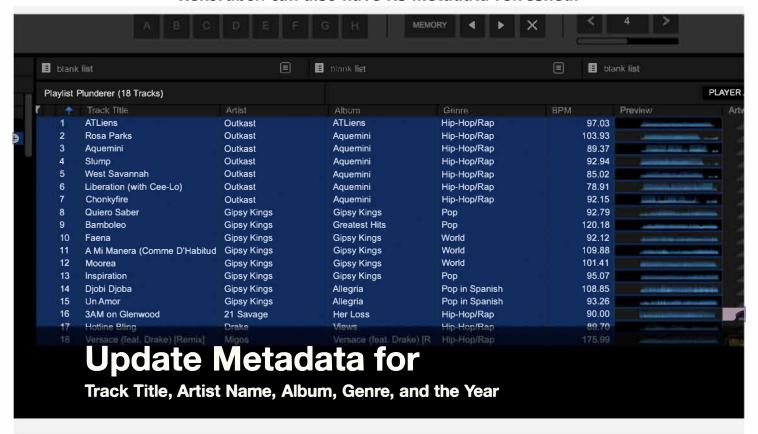




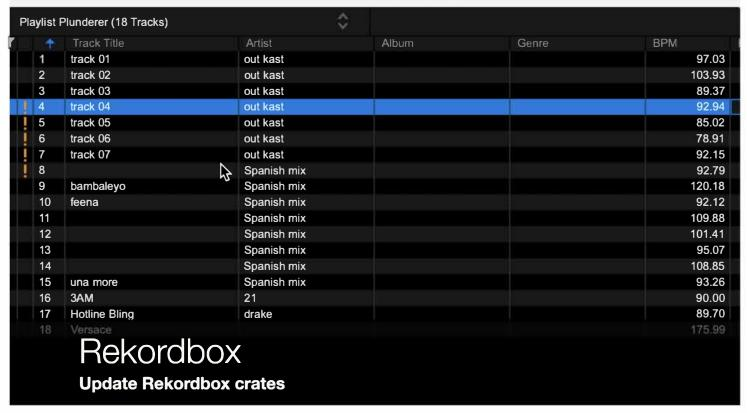


#### **REKORDBOX**

Rekordbox can also have its metadata refreshed.



If your Rekordbox is not synced with iTunes library playlists then after using Playlist Plunderer in iTunes, you have to reload the metadata for songs ALREADY existing in rekordbox crates, or playlists.





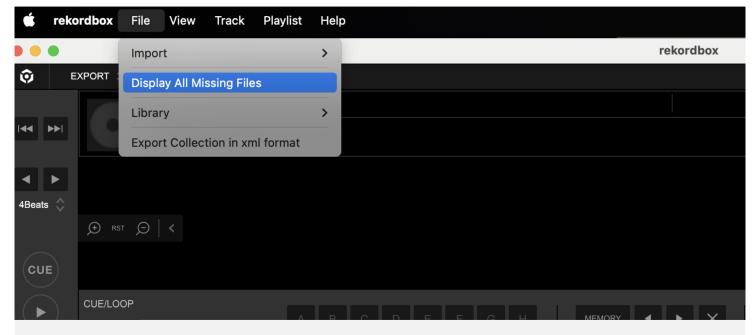




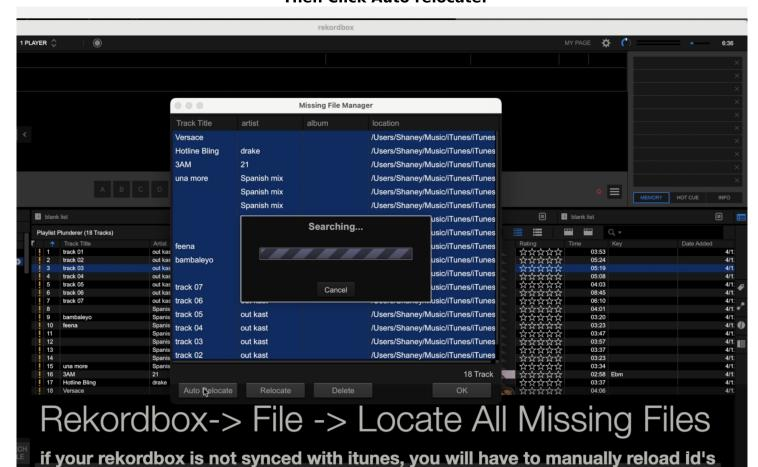
#### **REKORDBOX**

If your Rekordbox is not synced with iTunes library playlists then after using Playlist Plunderer in iTunes, you have to reload the metadata for songs ALREADY existing in rekordbox crates, or playlists.

go to -> File, -> Display all Missing Files.



#### Then Click Auto relocate.



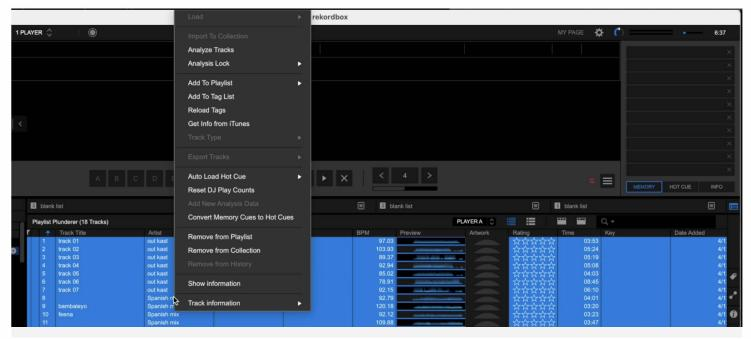




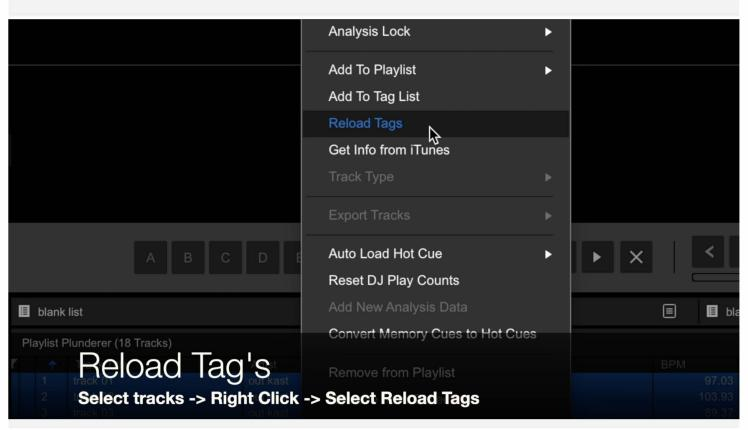


#### **REKORDBOX**

Once Rekordbox relocates the updated songs.select them, then right click and select RELOAD TAG.



#### **SELECT RELOAD TAGS**



This will reload all the songs updated by Playlist Plunderer. Now you have useful metadata information like Track Title, Artist Name, Album, Genre and the Year!